# AADAIN Properties

# Presenting Mada'in Tower

We are honored to introduce Mada'in Tower, exclusively located at Dubai Marina.

The luxurious tower has its own characteristics where you feel nature at your home.

Based between Al Khayay St. and Al Sharta main road, this art piece has a 24/7 open beach view of Palm Jumeirah, Dubai Media City Park, Emirates Hills 2 Golf Course, and Dubai Marina Yachts Moorage.

### About Mada'in Tower

Mada'in Properties takes immense pride in what sets us apart – our unrivaled commitment to uniqueness.

We understand that real estate is not just about constructing buildings; it's about crafting spaces that are exceptional, distinctive, and memorable.

The project is a complex of luxury properties in Dubai Marina with multiple units such as 1 BR apartments, 2 BR apartments, 3 BR Sky Villa Duplexes, 4 BR Sky Villa Duplexes, and 5 BR Sky Mansions.

The prime location is Dubai Marina, with easy access to Sheikh Zayed Road, close to the metro station, the beach, and Dubai Harbor Yacht Club.

Key features include 24/7 concierge, smart apartments, and kitchen appliances. Mada'in Tower offers amenities such as an Olympic-sized swimming pool, sauna and steam rooms, a guest lounge, an outdoor sitting area, a social area, a kids' play area, and a gym.





### ATTRACTIONS

Marina Walk	0.9 km
Dubai Harbour	1 km
Skydive Dubai	1.9 km
The Walk JBR	2.8 km

### GOLF CLUBS

Emirates Golf Club	4 km
Montgomerie Golf Course	3.3 km
The Els Golf Club	14 km

### MALLS & RETAILS

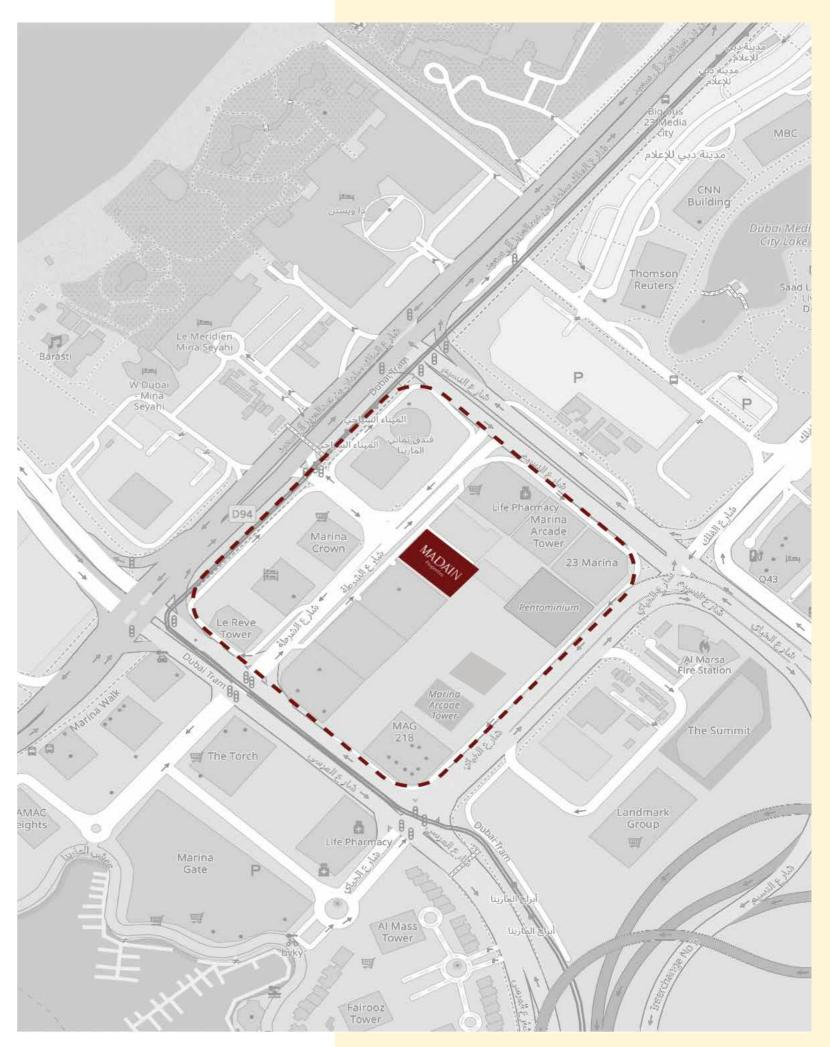
Dubai Marina Mall	2.1 km
Marinascape Mall	1.2 km
Nakheel Mall	7 km


### PARK & BEACHES

Dubai Media City Park	2.1 km
JLT Park	4.2 km
Barasti Beach	0.7 km
Marina Beach	2.9 km
Sufouh Beach	6.7 km

#### CINEMAS

Reel Cinemas Marina Mall	2 km
Roxy Cinemas The Beach JBR	2.6 km
Vox Cinemas Nakheel Mall	7 km








# Floating Meditation

Grab a pool float and let the water cradle you.

































Welcome to the play

Area



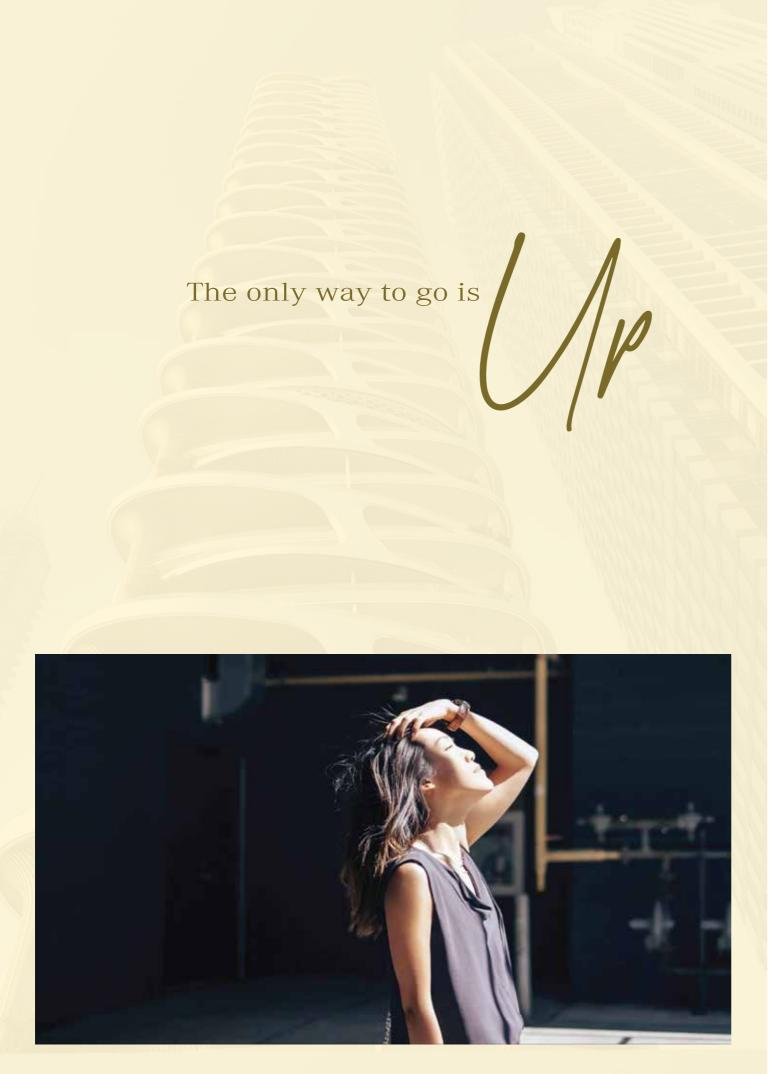



Play is the work of hildhood





Let your light hine







Stunning / iew













Paint



Lights



Decorative Textured Paint



Decorative Textured Paint



Porcelain Tiles



Carpet















Lights



Paint / Laminate



Decorative Marble Panel



Wood Porcelain Tiles







Wall & Floor Finishing

Fixture







Chandelier



Laminate



Black Tinted Glass



Porcelain









Floor Finishing



Paint



Lights



Porcelain Tiles



Wood Laminate W/ StainlessSteel Strips




Marble



Carpet









Paint



Lights



Paint / Laminate



Decorative Marble Panel



Wood Porcelain Tiles











Fixture



Paint



Stainless Steel Dark Hairline Finish



Laminate



Porcelain Tiles



Porcelain Tiles









Floor Finishing



Paint



Lights



Marble Tiles



Wood Laminate / Stainless Steel Strips



Marble



Carpet









Floor Finishing



Paint



Chandelier



Wood Laminate



Black Tinted Glass



Porcelain Tiles



Porcelain Tiles







Wall Finishing







Porcelain Tiles





Black Polished Metal

Wood Laminate



MAIN LOBBY
GROUND FLOOR

RECEPTION LIGHTING

MOODBOARD



MAIN LOBBY
GROUND FLOOR




MOODBOARD



MAIN LOBBY
GROUND FLOOR

WAITING AREA

MOODBOARD



MAIN LOBBY
GROUND FLOOR

RECEPTION WALL

MOODBOARD

RECEPTION PANEL

MOODBOARD







#### Ceiling Finishing



Floor & Counter Finishing









10

Chandelier

Marble Tiles

Marble Counter








Textured Paint

Decorative Panel

Wood Panel





Ceiling Finishing

Wall & Floor Finishing

Fixture



Paint



Aluminum Powder Coated Panel



Wood Laminate



Metal Laminate



Marble Tiles



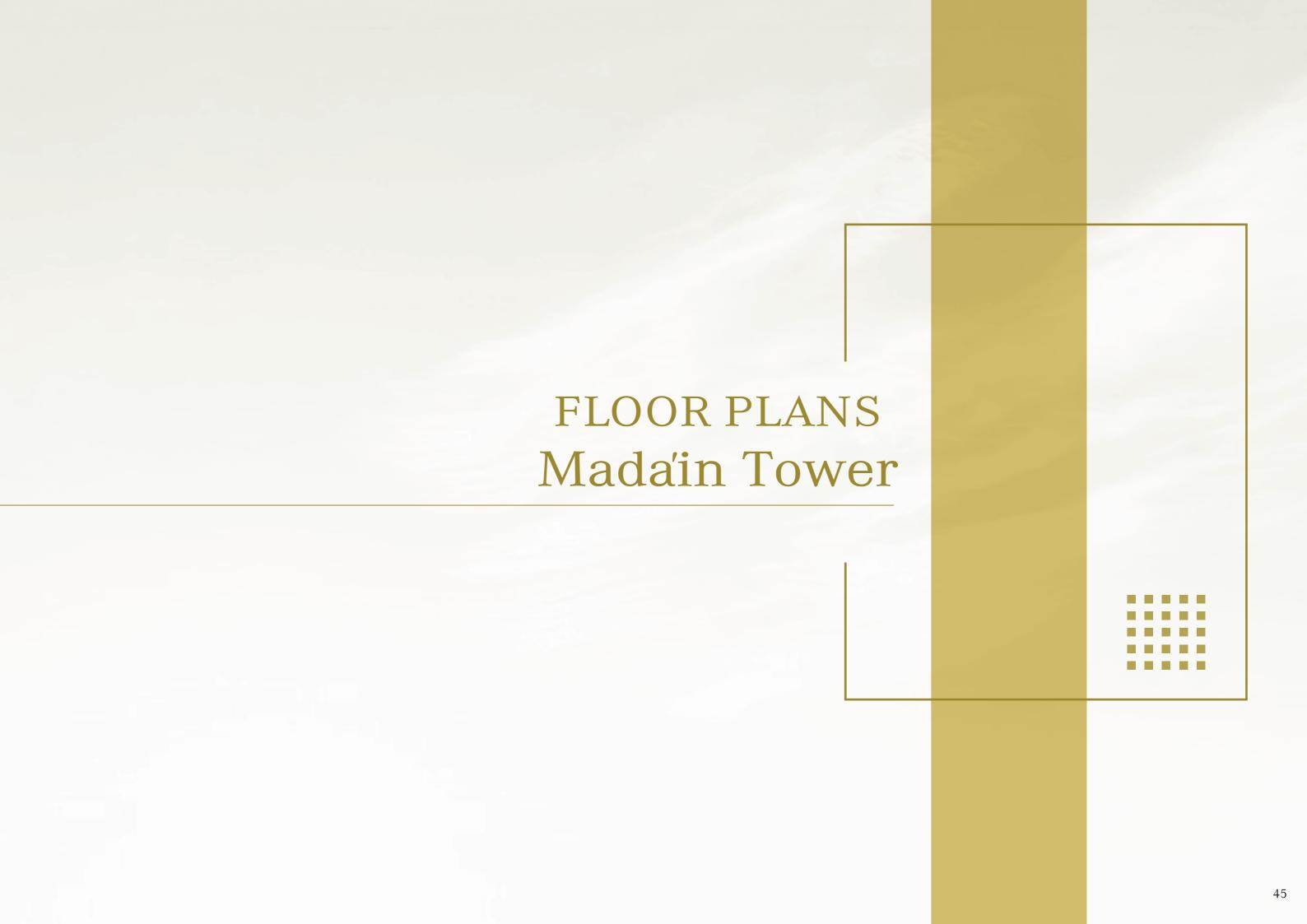


# V.I.P Elevator



V. I. P Entrance Hall Ground Floor





#### 1 BEDROOM TYPE A1

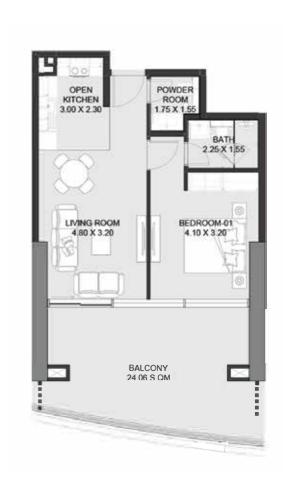


INTERNAL AREA 568.43 SQFT EXTERNAL AREA 336.68 SQFT TOTAL AREA 905.11 SQFT



LEVELS: 6,10,14,18,21,23,25,29,33,37,41,45,48,52,56

#### 1 BEDROOM TYPE A2



INTERNAL AREA 568.43 SQFT EXTERNAL AREA 293.67 SQFT TOTAL AREA 862.10 SQFT



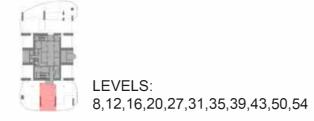
LEVELS: 7,9,15,17,26,28,34,36,42,44,49,51,57



#### 1 BEDROOM TYPE A3



INTERNAL AREA 568.43 SQFT EXTERNAL AREA 337.41 SQFT TOTAL AREA 905.84 SQFT



#### 1 BEDROOM TYPE A4



INTERNAL AREA 568.43 SQFT EXTERNAL AREA 310.90 SQFT TOTAL AREA 879.33 SQFT



LEVELS: 11,13,19,24,30,32,38,40,46,53,55



#### 2 BEDROOM TYPE A1



INTERNAL AREA 1150.99 SQFT EXTERNAL AREA 551.65 SQFT TOTAL AREA 1702.64 SQFT



LEVELS: 6,10,14,18,21,23,25,29,33,37,41,45,48,52,56

#### 2 BEDROOM TYPE A2



INTERNAL AREA 1150.99 SQFT EXTERNAL AREA 340.95 SQFT TOTAL AREA 1491.94 SQFT



LEVELS: 7,9,15,17,26,28,34,36,42,44,49,51,57



#### 2 BEDROOM TYPE A3



INTERNAL AREA 1150.99 SQFT EXTERNAL AREA 479.59 SQFT TOTAL AREA 1630.58 SQFT



LEVELS: 8,12,16,20,27,31,35,39,43,50,54

#### 2 BEDROOM TYPE A4



INTERNAL AREA 1150.99 SQFT EXTERNAL AREA 522.11 SQFT

TOTAL AREA 1673.09 SQFT



LEVELS: 11,13,19,24,30,32,38,40,46,53,55



#### 2 BEDROOM TYPE B1

## 2 BEDROOM TYPE B2



INTERNAL AREA 1175.27 SQFT EXTERNAL AREA 624.92 SQFT TOTAL AREA 1800.19 SQFT



LEVELS: 23



INTERNAL AREA 1175.27 SQFT 537.04 SQFT TOTAL AREA 1712.31 SQFT



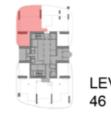
LEVELS: 6,21,48



#### 2 BEDROOM TYPE B3



INTERNAL AREA 1175.27 SQFT 780.80 SQFT TOTAL AREA 1956.07 SQFT



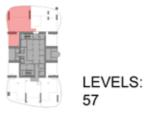
LEVELS:

#### 2 BEDROOM TYPE B4



INTERNAL AREA 1175.27 SQFT EXTERNAL AREA 634.21 SQFT

TOTAL AREA 1809.48 SQFT





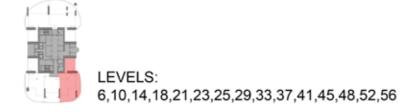
#### 2 BEDROOM TYPE C1

#### 2 BEDROOM TYPE C2



INTERNAL AREA 1146.92 SQFT EXTERNAL AREA 662.42 SQFT


TOTAL AREA 1809.34 SQFT



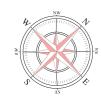


INTERNAL AREA 1146.92 SQFT EXTERNAL AREA 635.40 SQFT

TOTAL AREA 1782.32 SQFT



LEVELS: 7,9,15,17,26,28,34,36,42,44,49,51,57



#### 2 BEDROOM TYPE C3

#### 2 BEDROOM TYPE C4



INTERNAL AREA 1146.92 SQFT EXTERNAL AREA 586.78 SQFT

TOTAL AREA 1733.69 SQFT

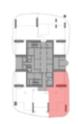


LEVELS: 8,12,16,20,27,31,35,39,43,50,54



INTERNAL AREA 1146.92 SQFT EXTERNAL AREA 815.69 SQFT

TOTAL AREA 1962.61 SQFT



LEVELS: 11,13,19,24,30,32,38,40,46,53,55



#### 3 BEDROOM TYPE A1

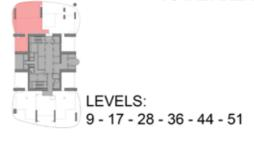
TOTAL UNIT AREA: 3354.52 SQFT

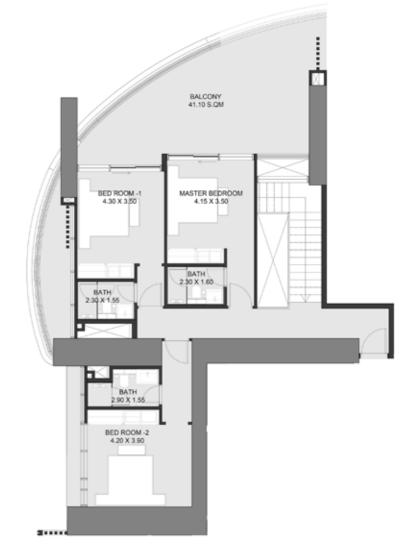


LOWER

INTERNAL AREA 1125.06SQFT EXTERNAL AREA 680.03 SQFT

TOTAL AREA 1805.09 SQFT

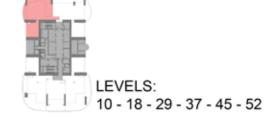




**UPPER** 

INTERNAL AREA 1036.29 SQFT EXTERNAL AREA 513.06 SQFT

TOTAL AREA 1549.33 SQFT





#### 3 BEDROOM TYPE A2

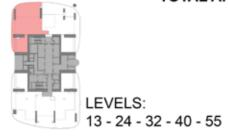
TOTAL UNIT AREA: 3508.94 SQFT

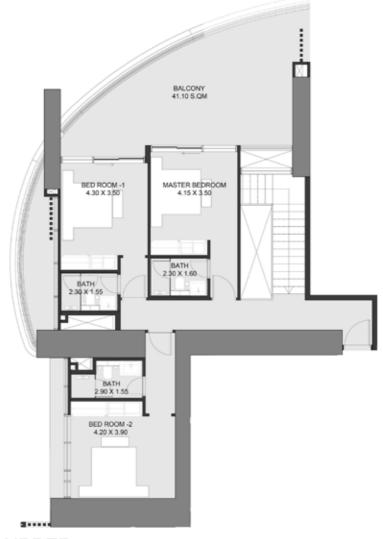


LOWER

INTERNAL AREA 1125.06 SQFT EXTERNAL AREA 834.43 SQFT

TOTAL AREA 1959.50 SQFT

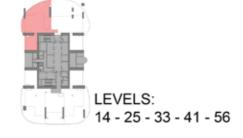




**UPPER** 

INTERNAL AREA 1036.29 SQFT EXTERNAL AREA 513.06 SQFT

TOTAL AREA 1549.33 SQFT





#### 3 BEDROOM TYPE B1

TOTAL UNIT AREA: 3411.52 SQFT



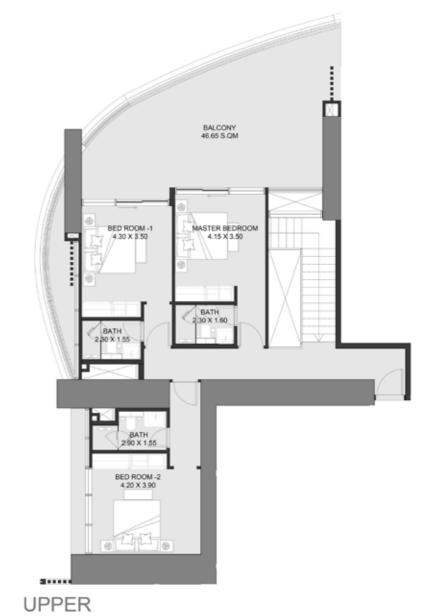
LOWER

INTERNAL AREA 1125.06 SQFT **EXTERNAL AREA** 680.03 SQFT

**TOTAL AREA** 1805.09 SQFT



LEVELS: 7 - 15 - 26 - 34 - 42 - 49

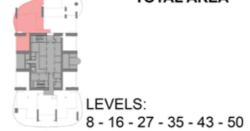


INTERNAL AREA **EXTERNAL AREA** 

1036.29 SQFT 570.06 SQFT

**TOTAL AREA** 

1606.36 SQFT





#### 3 BEDROOM TYPE B2

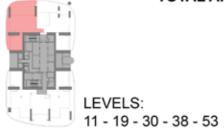
TOTAL UNIT AREA: 3565.95 SQFT



LOWER

INTERNAL AREA 1125.06 SQFT EXTERNAL AREA 834.43 SQFT

TOTAL AREA 1959.50 SQFT

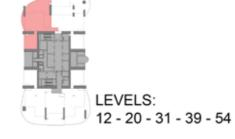




INTERNAL AREA EXTERNAL AREA 1036.29 SQFT 570.06 SQFT

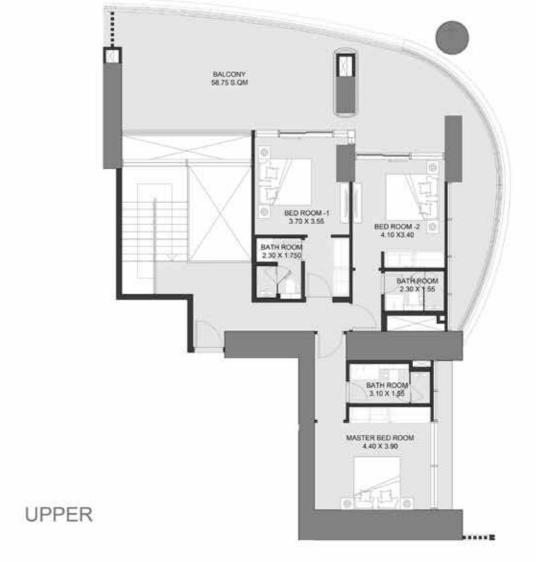
TOTAL AREA

1606.36 SQFT





## 4 BEDROOM TYPE A1 TOTAL UNIT AREA: 4234.25 SQFT SWIMMING POOL 7.00 X 5.40 BALCONY 106.90 S.QM KITCHEN 3.60 x 3.40 MAID ROOM 3.60 X2.10 POWDER ROOM 2.60 X 1.25 BED ROOM 4.40 X 3.80 LOWER INTERNAL AREA 1232.98 SQFT 1232.88 SQFT **EXTERNAL AREA TOTAL AREA** 2465.86 SQFT



1057.81 SQFT 710.37 SQFT

**TOTAL AREA** 

1768.19 SQFT

9 - 17 - 28 - 36 - 44 - 51

LEVELS:

LEVELS: 8 - 16 - 27 - 35 - 43 - 50

# 4 BEDROOM TYPE A2 TOTAL UNIT AREA: 4180.55 SQFT



INTERNAL AREA **EXTERNAL AREA**  1232.98 SQFT 976.79 SQFT

**TOTAL AREA** 

2209.78 SQFT

LEVELS: 10 - 18 - 29 - 37 - 45 - 52



INTERNAL AREA EXTERNAL AREA 1057.81 SQFT 912.77 SQFT

**TOTAL AREA** 

1970.58 SQFT

LEVELS: 11 - 19 - 30 - 38 - 46 - 53



#### 4 BEDROOM TYPE A3 TOTAL UNIT AREA: 4436.70 SQFT



INTERNAL AREA **EXTERNAL AREA** 

1232.88 SQFT

**TOTAL AREA** 

2465.86 SQFT

LEVELS: 12 - 23 - 31 - 39 - 54

LOWER



INTERNAL AREA **EXTERNAL AREA** 

1057.81 SQFT 912.77 SQFT

**TOTAL AREA** 

1970.58 SQFT

LEVELS: 13 - 24 - 32 - 40 - 55

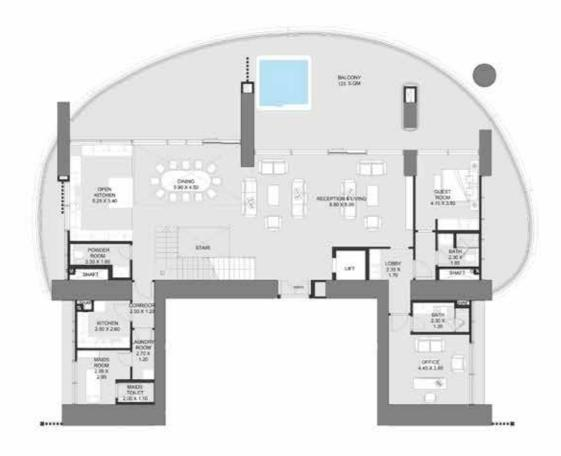






#### SKY MANSION TYPE A2

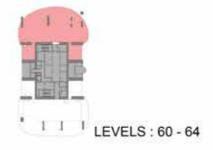
TOTAL UNIT AREA: 7467.82 SQFT



LOWER

INTERNAL AREA: 2540.11 SQFT EXTERNAL AREA: 1468.63 SQFT

TOTAL AREA: 4008.74 SQFT





**UPPER** 

INTERNAL AREA: 2114.98 SQFT EXTERNAL AREA: 1343.92 SQFT

TOTAL AREA: 3458.90 SQFT



#### SKY MANSION TYPE A3

TOTAL UNIT AREA: 8039.55 SQFT



LOWER

INTERNAL AREA: 2540.11 SQFT EXTERNAL AREA: 1700.51 SQFT

TOTAL AREA: 4240.62 SQFT





**UPPER** 

INTERNAL AREA: 2114.98 SQFT EXTERNAL AREA: 1683.29 SQFT

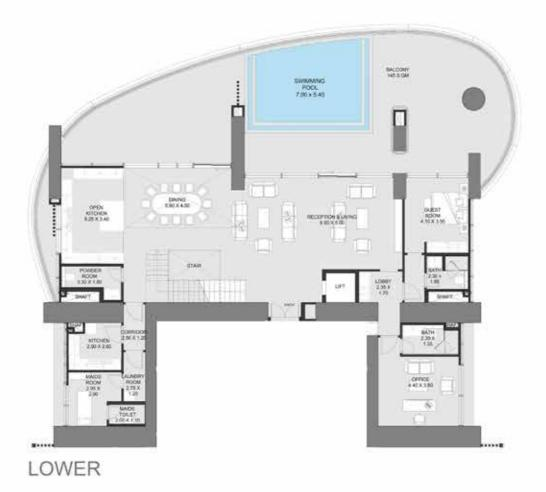
TOTAL AREA: 3798.28 SQFT





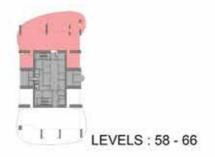
#### SKY MANSION TYPE A1

TOTAL UNIT AREA: 7700.17 SQFT



INTERNAL AREA: 2540.11 SQFT EXTERNAL AREA: 1700.51 SQFT

TOTAL AREA: 4240.62 SQFT





**UPPER** 

INTERNAL AREA: 2114.98 SQFT EXTERNAL AREA: 1343.92 SQFT

TOTAL AREA: 3458.90 SQFT





#### SKY MANSION TYPE B1

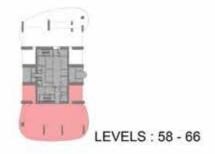
TOTAL UNIT AREA: 8136.98 SQFT



LOWER

INTERNAL AREA: 2741.32 SQFT EXTERNAL AREA: 1717.83 SQFT

TOTAL AREA: 4459.15 SQFT

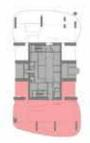




**UPPER** 

INTERNAL AREA: 2262.18 SQFT EXTERNAL AREA: 1415.58 SQFT

TOTAL AREA: 3484.08 SQFT



LEVELS: 59 - 67



#### SKY MANSION TYPE B2

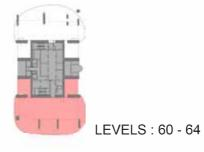
TOTAL UNIT AREA: 8218.20 SQFT



LOWER

INTERNAL AREA: 2741.32 SQFT EXTERNAL AREA: 1799.61 SQFT

**TOTAL AREA: 4540.93 SQFT** 





**UPPER** 

INTERNAL AREA: 2262.18 SQFT EXTERNAL AREA: 1415.58 SQFT

TOTAL AREA: 3484.08 SQFT





#### SKY MANSION TYPE B3

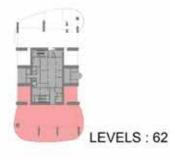
TOTAL UNIT AREA: 8515.67 SQFT



LOWER

INTERNAL AREA: 2741.32 SQFT EXTERNAL AREA: 1717.83 SQFT

TOTAL AREA: 4459.15 SQFT

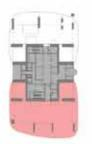




**UPPER** 

INTERNAL AREA: 2262.18 SQFT EXTERNAL AREA: 1794.23 SQFT

TOTAL AREA: 4056.41 SQFT



LEVELS: 63





## PAYMENT PLAN - 3 YEARS

10% ON BOOKING		
1st Payment	2nd Payment	3rd Payment
10%	5%	5%
4th Payment	5th Payment	6th Payment
5%	5%	5%
7th Payment	8th Payment	9th Payment
5%	5%	5%

40% Handover - Q4 2027

# MADA'IN Properties

sales@madain.ae

www.madain.com



800 370